





### **House Collection**

McQueen 900 Single McQueen 1500 Double Chelsea 460





# **House Collection**







McQueen 900 Single

McQueen 1500 Double

Chelsea 460

## **Cabinet Finish**

Choose your finish | Custom Paint also available upon request



Natural Veneer



Walnut Veneer

# **Bench Top**

Subject to availability and chosen design



**Ayla**Crystalline Silica-Free
(Engineered Stone)



**Italian Carrara** Natural Marble

# McQueen collection

 a nostalgic nod to mid-century style, seamlessly blending rich timber elegance with unashamedly retro flair. Inspired by the clean lines of midcentury modern design, this collection offers timeless sophistication and unique charm. Step into The Golden Era:
 1950s Furniture Styles, where McQueen effortlessly brings the past to present, infusing your space with iconic mid-century allure.

#### McQueen 900 | Single Basin

900 Length x 563 Depth x 880 Height

#### McQueen 1500 | Double Basin

1530 Length x 563 Depth x 880 Height











#### McQueen 900 Single - 2024

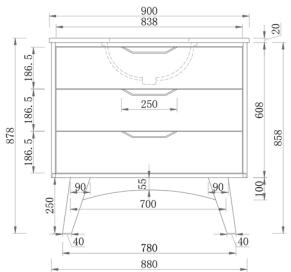
Cabinet Size: 880mm (L) X 550mm (D) X 860mm (H) Top Size: 900mm (L) X 563mm (D) X 20mm (H)

Type: Freestanding

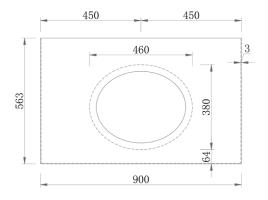
Basin: Oval Under-mount Ceramic Basin

Splash-back: Optional

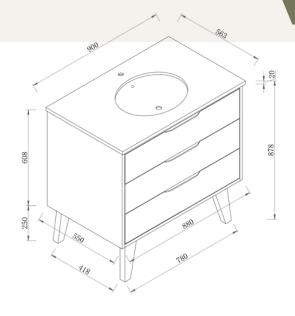
#### Tap Hole: Client to nominate

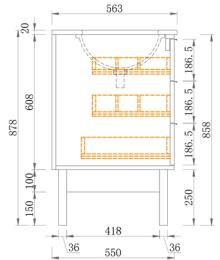


#### Front Elevation

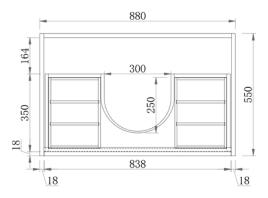


<u>Top View</u>





Section Side




<u>Section Top - Drawer Inserts</u>

#### Notes:

- Wastes and faucets are not included.
- · Vanity unit must be installed by a qualified tradesmen Failure to do so will void the warranty.
- · Plumbing fixtures must be installed by a qualified plumber Failure to do so will void the warranty.
- Warranty information: 5 years on cabinet & 12 months on top and basin(s).
- Caution boxes may be heavy and will require 2 people to lift.











#### McQueen 1500 Double - 2024

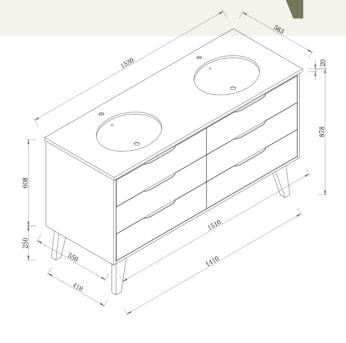
Cabinet Size: 1510mm (L) X 550mm (D) X 860mm (H) Top Size: 1530mm (L) X 563mm (D) X 20mm (H)

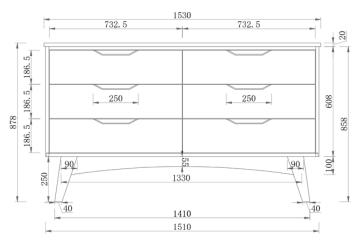
Type: Freestanding

Basin: Oval Under-mount Ceramic Basin

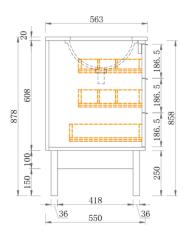
Splash-back: Optional

Tap Hole: Client to nominate

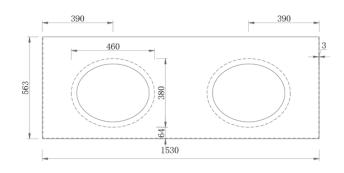


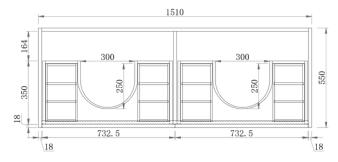


**Front Elevation** 



Section Side





#### Top View

#### <u>Section Top - Drawer Inserts</u>

#### Notes:

- Wastes and faucets are not included.
- · Vanity unit must be installed by a qualified tradesmen Failure to do so will void the warranty.
- · Plumbing fixtures must be installed by a qualified plumber Failure to do so will void the warranty.
- Warranty information: 5 years on cabinet & 12 months on top and basin(s).
- Caution boxes may be heavy and will require 2 people to lift.











# Ohefsea

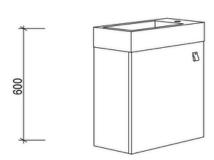
#### Chelsea 460


Overall Size: 460mm (L) X 255mm (D) X 600mm (H)

Type: Wall-Hung

\*Only Suitable for Mixer Tap


Finish: Natural & Japan Black | Custom Paint options

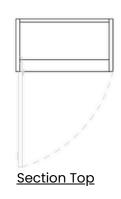
















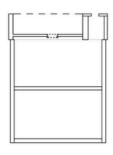
**Top View** 













**Front Elevation** 

#### **Section**

#### Notes:

- Wastes and faucets are not included.
- · Vanity unit must be installed by a qualified tradesmen Failure to do so will void the warranty.
- Plumbing fixtures must be installed by a qualified plumber Failure to do so will void the warranty.
- Warranty information: 5 years on cabinet & 12 months on top and basin(s).
- Caution boxes may be heavy and will require 2 people to lift.

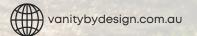
















241 Monier Road Darra, QLD, 4076